

- COTTON
- COCUDAKL
- KAPAS

Kedia Stock & Commodities Research Pvt. Ltd.





Cotton Complex

Commodity	Expiry	Open	High	Low	Close	% Change
COTTONCANDY	30-Nov-23	59400.00	59400.00	58220.00	58960.00	-0.97
COTTONCANDY	31-Jan-24	60000.00	60000.00	60000.00	60000.00	-1.51
COCUDAKL	20-Dec-23	2,791.00	2,842.00	2,791.00	2,804.00	0.07
COCUDAKL	19-Jan-24	2,774.00	2,816.00	2,761.00	2,769.00	-0.29
KAPAS	30-Apr-24	1,640.00	1,664.00	1,628.00	1,636.00	-0.24

International Rates

Commodity	Price	Open	High	Low	% Chg
US COTTON	84.78	85.09	85.09	84.72	-0.32
ZCE COTTON	17085.00	17160.00	17220.00	16940.00	0.00
ZCE COTTON YARN	21345.00	21345.00	21345.00	21345.00	0.00
USDINR	83.29	83.30	83.20	83.26	-0.08


Cotton prices dropped by 0.97% to 58,960 due to improved supply prospects as a new crop season begins in October 2023, increasing arrivals and exerting downward pressure on prices. The cotton export situation in 2022-23 has been a concern, with India's cotton exports hitting a record low of 15.50 lakh bales. Despite supply improvements, the price decline is expected to be limited due to a weaker production outlook, with an anticipated 8-10% decrease in cotton production compared to the previous year. Factors like a dry spell during August-September and pink bollworm damage in North India could affect cotton yields and quality in the 2023-24 crop. The global cotton industry is also grappling with reduced production and consumption, with projections indicating lower production and exports, particularly in the U.S. The Indian Cotton Federation estimates that India will produce 330-340 lakh bales of cotton in the 2023-2024 season. In Rajkot, a major spot market, cotton prices ended at 27,942.65 Rupees, dropping by 0.62%. From a technical perspective, fresh selling is observed with an increase in open interest by 1.87% to settle at 109. Prices fell by 580 rupees. Cotton has support at 58,320, with potential testing of 57,680 if it falls below this level. Resistance is expected at 59,500, and a breakthrough could push prices to 60,040.

Disclaimer: http://bit.ly/2ziDavw

kediaadvisory.com









Spot Rates

Commodity	Location	Price	% Chg
29 mm Cotton	राजकोट	27,942.65	-0.62
29 mm Cotton	कादी	28,205.85	0.43

Open Interest Snapshot

Commodity	Expiry	% Change	% Oi Change	Oi Status
COTTONCANDY	30-Nov-23	-0.97	1.87	Fresh Selling

Technical Chart



SELL COTTONCANDY NOV @ 59300 SL 59600 TGT 59000-58800. MCX


Trading Levels

Commodity	Expiry	Close	R2	R1	PP	\$1	\$2
COTTONCANDY	30-Nov-23	58960.00	60040.00	59500.00	58860.00	58320.00	57680.00
COTTONCANDY	31-Jan-24	60000.00	60000.00	60000.00	60000.00	60000.00	60000.00

Disclaimer: http://bit.ly/2ziDavw













Spot Rates

Commodity	Location	Price	% Chg
Cotton Seed Oilcake	आकोला	2,640.60	0.61
Cotton Seed Oilcake	कादी	2,564.90	-1.12

Open Interest Snapshot

Commodity	Expiry	% Change	% Oi Change	Oi Status
COCUDAKL	20-Dec-23	0.07	-0.21	Short Covering
COCUDAKL	19-Jan-24	-0.29	7.18	Fresh Selling

Technical Chart



SELL COCUDAKL DEC @ 2830 SL 2880 TGT 2770-2740. NCDEX

Trading Levels

Commodity	Expiry	Close	R2	R1	PP	\$1	\$2
COCUDAKL	20-Dec-23	2,804.00	2863.00	2812.00	2812.00	2782.00	2761.00
COCUDAKL	19-Jan-24	2,769.00	2837.00	2782.00	2782.00	2748.00	2727.00

Disclaimer: http://bit.ly/2ziDavw











Spot Rates

Commodity	Location	Price	% Chg
Kapas	राजकोट	1,449.10	-0.42
Kapas	कादी	1,480.25	1.07

Open Interest Snapshot

Commodity	Expiry	% Change	% Oi Change	Oi Status
KAPAS	30-Apr-24	-0.24	-0.49	Fresh Selling

Technical Chart



SELL KAPAS APR @ 1650 SL 1670 TGT 1630-1610. NCDEX

Trading Levels


Commodity	Expiry	Close	R2	R1	PP	\$1	S2
KAPAS	30-Apr-24	1,636.00	1679.00	1658.00	1643.00	1622.00	1607.00

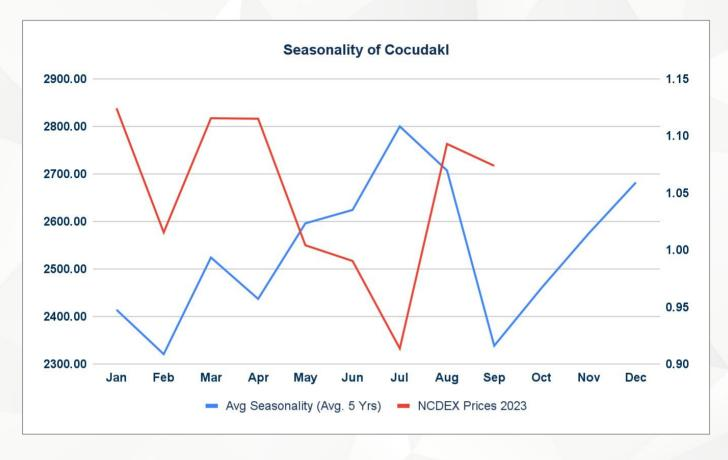
Disclaimer: http://bit.ly/2ziDavw

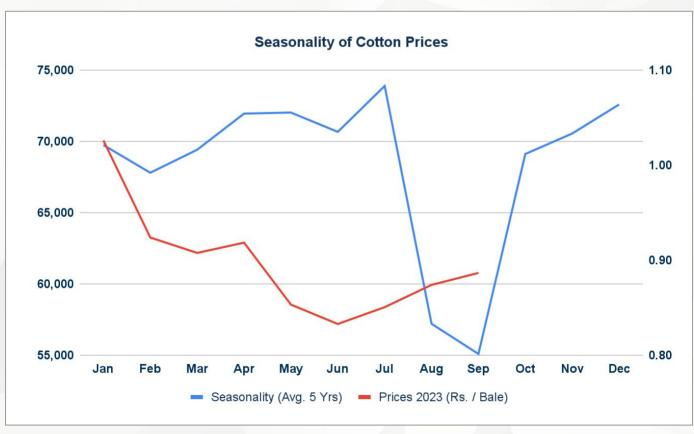












Disclaimer: http://bit.ly/2ziDavw

/kediaadvisory







This Report is prepared and distributed by Kedia Stocks & Commodities Research Pvt Ltd. Our SEBI REGISTRATION NUMBER - INH000006156. for information purposes only. The recommendations, if any, made herein are expressions of views and/or opinions and should not be deemed or construed to be neither advice for the purpose of purchase or sale through KSCRPL nor any solicitation or offering of any investment /trading opportunity. These information/opinions/ views are not meant to serve as a professional investment guide for the readers. No action is solicited based upon the information provided herein. Recipients of this Report should rely on information/data arising out of their own investigations. Readers are advised to seek independent professional advice and arrive at an informed trading/investment decision before executing any trades or making any investments. This Report has been prepared on the basis of publicly available information, internally developed data and other sources believed by KSCRPL to be reliable. KSCRPL or its directors, employees, affiliates or representatives do not assume any responsibility for or warrant the accuracy, completeness, adequacy and reliability of such information/opinions/ views. While due care has been taken to ensure that the disclosures and opinions given are fair and reasonable, none of the directors, employees, affiliates or representatives of KSCRPL shall be liable for any direct, indirect, special, incidental, consequential, punitive or exemplary damages, including lost profits arising in any way whatsoever from the information/opinions/views contained in this Report. The possession, circulation and/or distribution of this Report may be restricted or regulated in certain jurisdictions by appropriate laws. No action has been or will be taken by KSCRPL in any jurisdiction (other than India), where any action for such purpose (s) is required. Accordingly, this Report shall not be possessed, circulated and/ or distributed in any such country or jurisdiction unless such action is in compliance with all applicable laws and regulations of such country or jurisdiction. KSCRPL requires such a recipient to inform himself about and to observe any restrictions at his own expense, without any liability to KSCRPL. Any dispute arising out of this Report shall be subject to the exclusive jurisdiction of the Courts in India.



KEDIA STOCKS & COMMODITIES RESEARCH PVT LTD

Mumbai, India

SEBI REGISTRATION NUMBER - INHO00006156

For more details, please contact: +91 93234 06035 / 96195 51022

Email: info@kediaadvisory.com

Regd.Off.: 1, 2, 3 & 4, 1st Floor, Tulip Bldg, Flower Valley Complex, Khadakpada Circle, Kalyan-(W), Mumbai-421301